

Food Safety - Animal Well Being - Character

Getting Your YQCA Web-Based Certification

CREATING AN ACCOUNT

Creating An Account

Go to https://yqca.learngrow.io 4-H Online Sign In

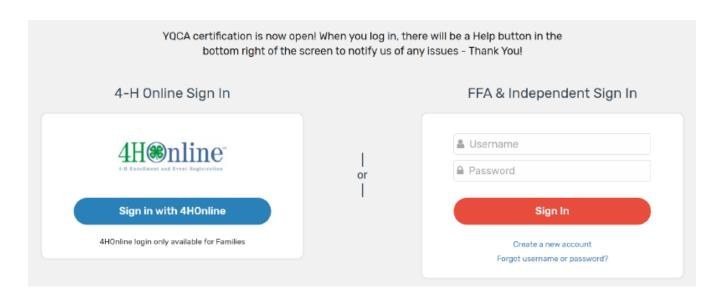
If you have an Active account in 4-H Online, select to Sign in with 4HOnline.

Will be prompted so select a state, then enter the Login information for your 4-H Online account.

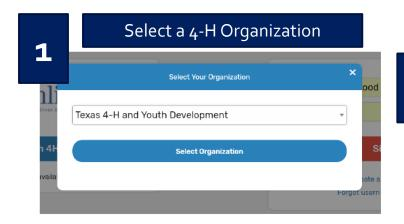
After successfully logging in, you will be given a list of Active family members. Select a family member and start the account creation process.

FFA & Independent Sign In

For FFA members and those who do not have an active 4-H Online account



Creating An Account -4-H Online



Login with 4-H Credentials

Login

Forgot your password?

Email demo@email.com

Password

Role 4-H Family

Sign in

Select a Family Member

Member's status must be active. If you're not sure of the member's status, log in to 4-H Online to few the status on the member screen. To check the progress of member activation in 4-H Online, contact your county 4-H office.

3



Member Youth2 Example

Select Member

Enter a Username

After creating your account, you can still log in with your 4-H Online credentials. The username will be used if you decide to disconnect your account from 4-H Online.

4

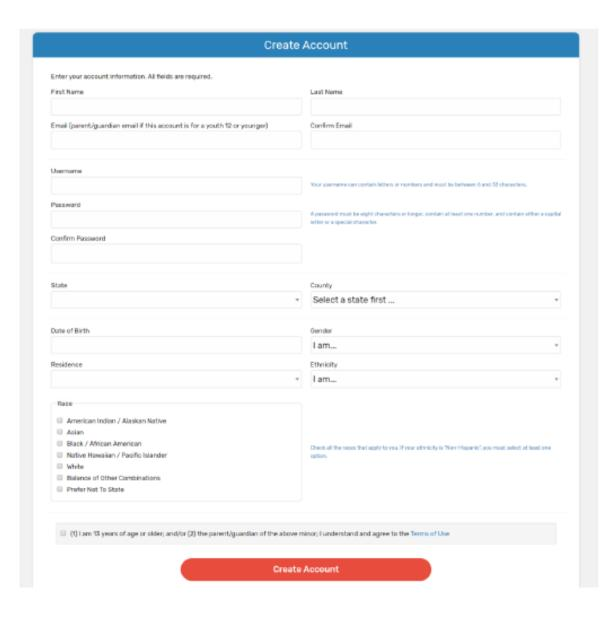
| Complete Your Account You're almost done! Please enter a username for your account. | |
|--|---|
| | |
| (1) I am 13 years of age or older above minor; I understand and | ; and/or (2) the parent/guardian of the agree to the Terms of Use |
| | |
| Create Account | Cancel |
| | |

Creating An Account -FFA & Independent

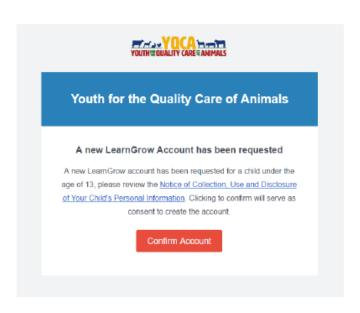
Enter information for the individual whose name will appear on the certificate

A parent or guardian must create the account for a member that is 12 or younger

Email entered for member that is 12 or younger, must be that of a parent or guardian



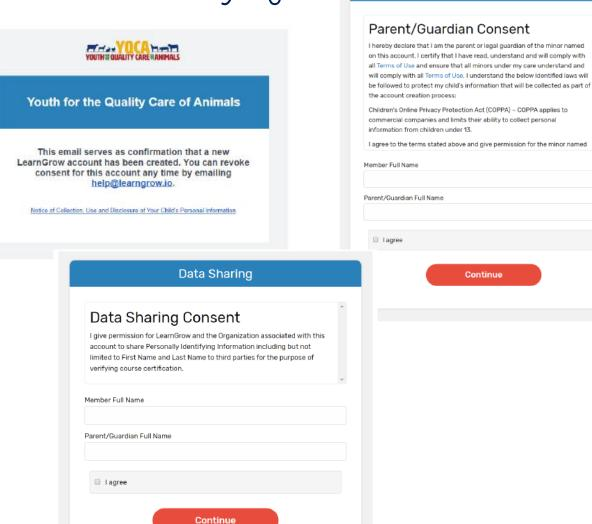
Creating An Account -FFA & Independent



For members 12 or younger

Parental

Continue



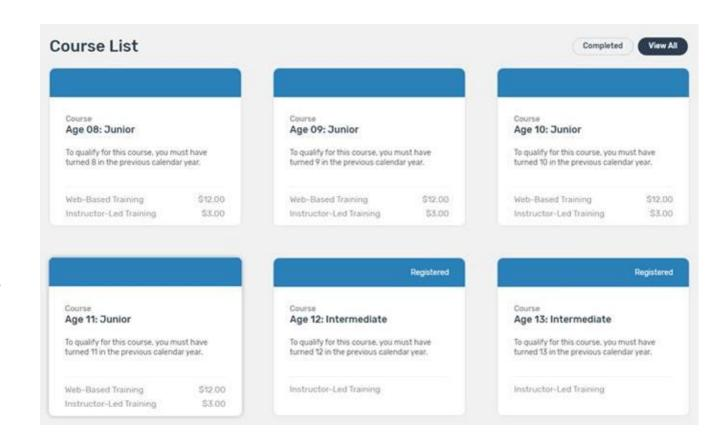
NAVIGATING THE ACCOUNT

Navigating The Account

Home screen for member

To start a course, click one of the course listed

- Be sure the select Web-Based Training
- Read the description of the course carefully to make sure the individual associated with the account meets the requirements



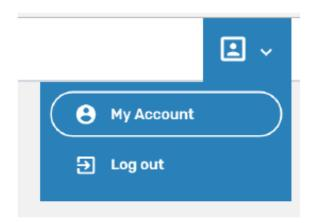
Navigating The Account - Menu

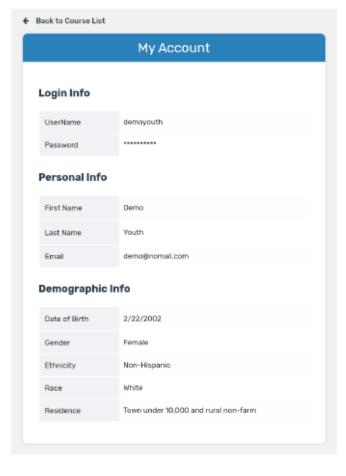
Account Menu

 Upper right of every screen after logging in

My Account Screen

- Shows individual's information
- If account is not linked to 4-H Online, password can be changed here





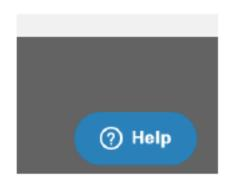
Navigating The Account - Help

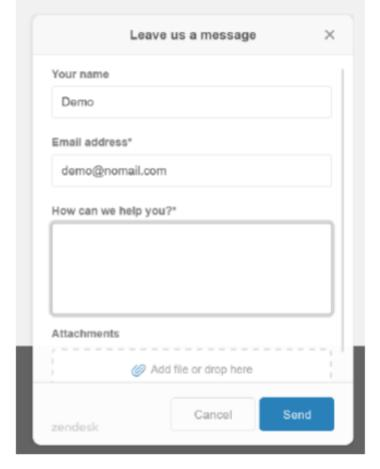
Help

 Lower right of every screen after logging in

Getting Help

 After clicking 'Help', user will be presented with a screen to send a message

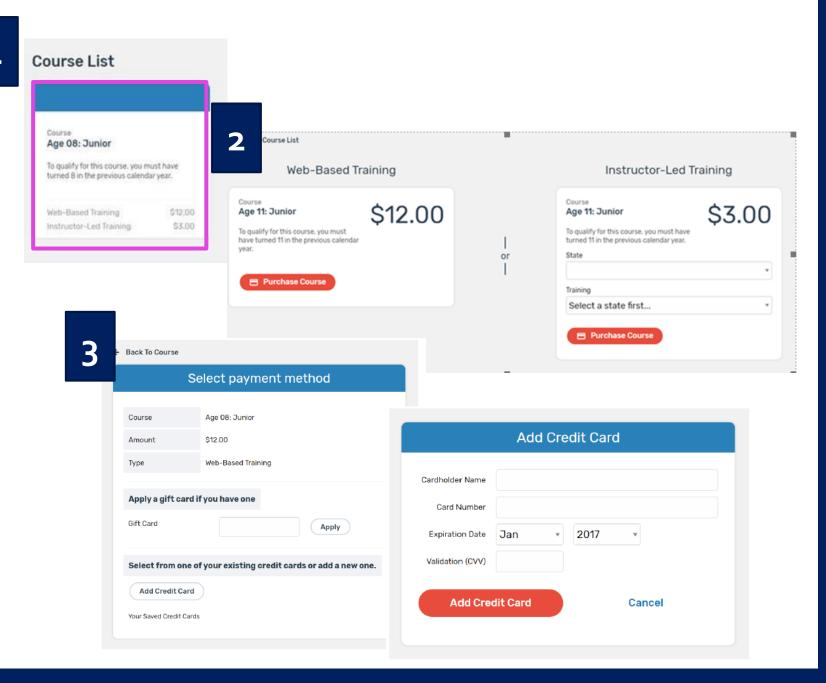




PURCHASING A COURSE

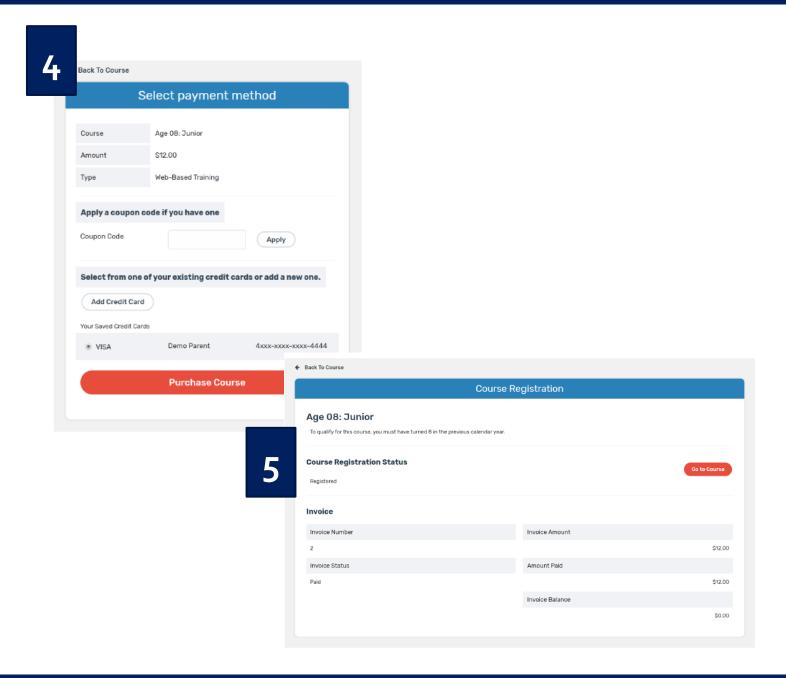
Purchasing A Course

- 1. Select a course
- 2. Purchase the course
- 3. Pay for the course



Purchasing A Course

- 4. Finalizing payment5. Viewing the receipt



COMPLETING CERTIFICATION

Completing A Course

Must pass 3 quizzes to get certified

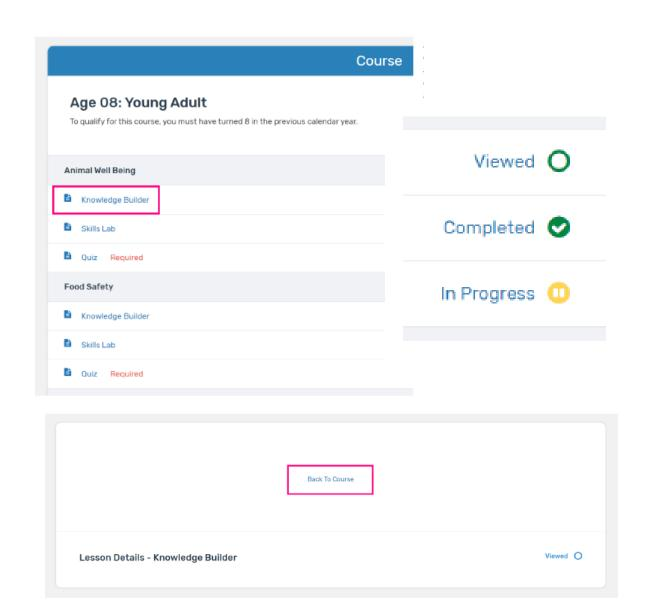
- Animal Well-Being
- Food Safety
- Life Skills

Select a Knowledge Builder and Skills to gain knowledge and test your skill

Status will show throughout to track progress

Back to Course

 Will return user to menu page to select another Knowledge Builder, Skills Lab or Quix



Printing A Certificate

Return to course menu screen to print certificate after all quizzes have been passed

Can download as a PDF to save locally and/or send electronically



